

4700 SF SB

Truck and Tractor





ONE GREAT TRUCK GETS EVEN BETTER.

The name Western Star means more than quality and value. It means getting the job done, period. We created a workhorse with input from you – the people who actually do the jobs. So, we know the kind of situations these trucks are getting into and, more importantly, out of.



- Incredible driver comfort
- Purpose-built manufacturing
- Advanced safety features
- Proven power solutions



OVERVIEWWesternstar.com

IN CONTROL, COMFORTABLY.

This truck is truly built around the driver. Inside, you'll find a modern dash with an easy-to-read instrument cluster, paired with a steering wheel and column with integrated controls that keep you in command. It's all in a cab that's 72 inches wide to make it a place where you'll love to work every day.

UPDATED INSTRUMENT CLUSTER

- Gauges that provide more information to the driver in intuitive format
- A multi-function LCD readout that delivers the data and alerts your driver wants to see most



Heavy-duty switches allow customers to customize switch function on a per switch basis.

RP1226-compliant telematics pre-wire allows you to use your own box.

The dash comes ready for electronic device installation.

Optional ATC on/off switch disengages automatic traction control to help prevent trucks from getting stuck.

Dual USB ports and 12-volt outlet for digital connections and charging.

In-cab electrical panels with plug-in fuses or auto reset circuit breakers are easily accessible and help prevent possible damage.



DOOR PANELS

- Durable surfaces that are easy to clean
- Deep storage pockets for easy access
- Strong handholds to help you get in and out safely



Optional, customer-configurable indicators with customized alert icons.

STATE-OF-THE-ART LEATHER-WRAPPED STEERING WHEEL

- Bluetooth® hands-free connection for mobile phones
- Integrated controls for the stereo, cruise control and headlight interrupt so drivers can keep their hands on the wheel

ADJUSTABLE STEERING COLUMN

- Full range of motion for increased driver comfort
- Left side: turn signal with integrated wiper
- Right side: easy-to-use transmission and engine brake control stalk (pictured)

Suspended clutch and brake pedals offer additional safety.

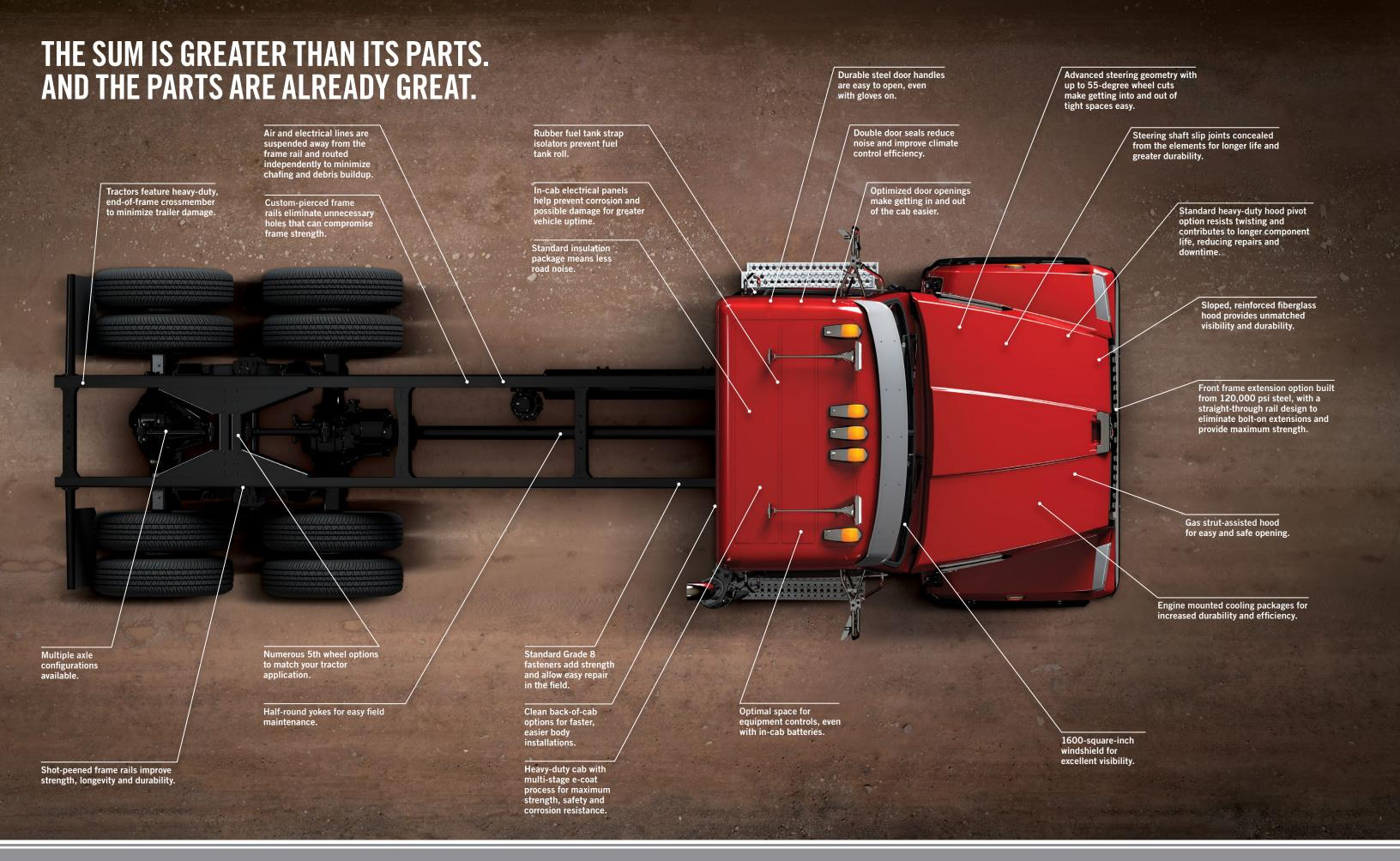
Hydraulic clutch control decreases pedal effort and driver fatigue.

Additional room between the kick panel and the clutch pedal lets you stretch out.

4 INTERIOR

WESTERNSTAR.COM





WE TAKE YOUR SAFETY SERIOUSLY.

There's no such thing as an afterthought on a Western Star. We analyzed every inch of the 4700 to find ways to make your job safer and easier. If it could be made safer or stronger, we made it happen. The result? A truck that's as safe as it is tough.



INCREDIBLE VISIBILITY

The sloped hood on the 4700 looks good and helps you see even better. It opens up sightlines for greater visibility which, combined with a 110-inch BBC and wheel cut of up to 55 degrees, makes for great maneuverability on the jobsite.

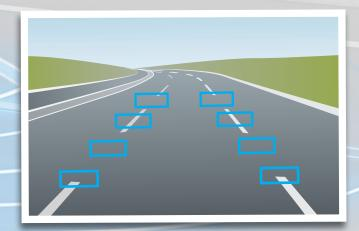


WABCO® ONGUARD™ COLLISION MITIGATION SYSTEM

This radar safety system detects objects and alerts drivers audibly, visually and physically, applying braking power and reducing engine torque to help diminish collision severity.

ADAPTIVE CRUISE CONTROL (ACC)

ACC helps reduce driver fatigue by maintaining the set speed when the lane ahead is clear and automatically adjusting to maintain a safe following distance when a vehicle ahead is detected.



LANE DEPARTURE WARNING SYSTEM (LDW)

Even experienced drivers can drift off course, which is why we have Lane Departure Warning. Audio alerts from the LDW system indicate if the truck is drifting left or right so that drivers can make the appropriate correction.



- Welded for greater strength and safety
- Multi-stage e-coat dipped for corrosion resistance

WIPER/HEADLIGHT ENGAGEMENT

For added safety, anytime the windshield wipers are turned on the 4700 automatically engages the headlights, making your truck more visible to those around you.



THE POWER OF CHOICE.

With both Detroit[™] and Cummins engine options, having enough power for your application is never a concern. Matching that power to the 110-inch BBC of the 4700 gives you a truck or tractor that packs plenty of punch in a small package.

DETROIT™ DD13®

350-505HP, 1250-1850lb-ft.



Along with proven fuel efficiency, easy serviceability and an impressively broad torque curve, the DD13 also The X12 offers: includes:

- A cooling system with shorter fan-on times for increased fuel efficiency
- A B50 life of 1 million miles
- A three-stage integrated Jacobs® engine brake for quieter engine braking and superior braking power
- Power Take-Off (PTO) availability for vocational applications
- A proprietary asymmetric turbocharger to improve performance
- An Amplified Common Rail System (ACRS[™]) to optimize combustion control

CUMMINS X12

350-500HP. 1250-1700lb-ft.



Less weight means more freight. The X12 delivers all the power of a 13L with the weight of an 11L.

- 600 pounds lighter than other medium-bore engines and 150 pounds less than the next lightest engine
- Revolutionary low-friction design for higher MPG
- Lower operating costs
- 90% of peak torque available in less than 1.5 seconds
- B50 life of 1 million miles
- Compatibility with a broad choice of fully automatic, AMT and manual transmissions

CUMMINS L9

260-380HP, 720-1250lb-ft.



The L9 has a long track record of superior performance, reliability, safety and low maintenance, with features like:

- Superior drivability
- Excellent power-to-weight ratio
- VGT® Turbocharger for improved responsiveness and fuel economy
- XPI Fuel System for improved fuel efficiency and smoother operation
- Single Module Aftertreatment to save weight
- Single High-Capacity Electronic Control Module (ECM) for optimized performance





A SMOOTH TRANSFER OF POWER.

Every job has its own transmission needs. That's why we offer you a number of manual, automated manual and automatic options from Detroit, Eaton Fuller and Allison. Each one is engineered to deliver the dependability to keep your truck working hard.

DETROIT™ DT12® **AUTOMATED MANUAL TRANSMISSION**

Strong, smooth and efficient, the DT12 is built to maximize uptime and efficiency with:

- Aluminum housing and single countershaft to help save weight, allowing for even more payload efficiency while still offering excellent durability
- Available proprietary rear-mounted Power Take-Off (PTO) that allows customers in Bulk Haul applications to operate tankers, aggregate trailers and walking floor trailers
- Creep Mode to improve low-speed maneuverability while also improving start-off traction in slippery conditions
- High-speed computer controlled shift and clutch actuators that select the best gear and shift pattern for fuel economy and driving conditions
- Increased safety through hill start aid, auto neutral and ergonomic control features

TRANSMISSION

Detroit™ DT12®

Eaton Fuller 10-, 11-, 13-, 15- and 18-speed

Eaton Fuller Ultrashift PLUS

Allison Automatic 3000, 3500, 4000, 4500, 4700



BOOST UPTIME AND PROFITABILITY EVEN MORE.

DETROIT™ CONNECT VIRTUAL TECHNICIANSM

Our innovative feature saves time and money on costly repairs by:

- Transmitting critical engine fault data and diagnostics within minutes
- Identifying problems and letting you know whether to keep driving or stop immediately
- Collecting and reporting data in the Detroit Connect Portal, putting access and control at your fingertips
- Directing you to the nearest location with the needed parts in stock








EASIER UPFIT SAVES YOU IN MORE WAYS THAN ONE.

We're not always the final stage of assembly on your truck, so we worked with those who are. Body builders helped us create a truck that's a dream to work with and work on, featuring body builder-specific options that reduce installation time, help ease maintenance and save you money. An extensive body builder book available. Ask your dealer for more details.

THIRD POWER DISTRIBUTION MODULE (PDM)





SINGLE-CHANNEL FRAME RAILS

- Lightweight solution rated at 3.2M RBM
- Factory custom-drilled for your application for added strength and faster upfit
- Single-channel construction resists corrosion

CLEAN BACK OF CAB

- No oddly placed stacks or brackets
- Easy to add the body you want
- Flexible exhaust options help save as much as a foot of chassis length



BODY BUILDER-FRIENDLY POWER AND GROUND ACCESS

- Adds interface points throughout the vehicle for ground interfacing
- Adds heavy power interface to the front wall
- Can be pre-wired between the seats
- Offers ease of power access

LASER-ETCHED WIRING

- Speeds installation time
- Eases circuit identification
- Simplifies electrical issue diagnosis

PTO OPTIONS

• Front or rear engine PTO available

for stationary applications

equipment installation

• SAE PTO options for Eaton and Allison transmissions

• Optional rear-mounted PTO on the Detroit™ DT12®

• Standard stationary grille for more convenient

CUSTOMER INTERFACE CONNECTION (CIC) • Standardized, connector-based interface

REMOTE THROTTLE INTERFACE

- Allows body builder to increase or decrease the RPM
- Can be located between the seats, under the dash, in the engine compartment or on the back of the cab
- Provides the operator more options for controlling the equipment

REMOTE START/STOP

- Allows you to start and stop the engine remotely
- Includes built-in safety features
- Offers customer flexibility of feature

SERIOUS TRUCKS. SERIOUS SUPPORT.

Truck or tractor, the 4700 is a platform you can depend on for value and dependability for years to come. Comfort, efficiency, low cost of ownership. It's all there in a package that delivers day in and day out.

At both our flagship plant in Portland, Oregon, and our state-of-the-art Daimler plant in Cleveland, North Carolina, Western Star® trucks are assembled by hand, using the toughest Western Star components and the most advanced Daimler technology available. It's not the least expensive way to build a truck, but it is the Western Star way.



EXTENSIVE PARTS AVAILABILITY

Our goal is to keep you working. That's why your dealer has an experienced service center team and carries a wide selection of parts, with access to an even greater variety through our expanding global network of parts distribution centers. You get the support you need to grow – no matter where you do business.

COMPETITIVE FINANCING

Being part of the Daimler Truck Financial family means we can get you into the right truck at the right price with rates that are competitive with anyone, including banks. Plus, because we know the transportation and vocational business, it's simple to get the financing you need – and into the Western Star you want.

COMPREHENSIVE WARRANTY

Every new Western Star comes with a limited warranty that covers defects in material and/or workmanship which will be repaired free of charge within the warranty period. For warranty claims or for a detailed explanation of warranty coverage, please contact your local dealer.

ADVANCED CONNECTIVITY

As a part of Daimler Trucks North America, Western Star trucks are available with a number of connectivity features that can enhance your uptime and profitability. Real-time data allows you to make informed decisions that can help your business grow. Ask your dealer about what advanced connectivity can mean for you.



ELITE SUPPORT

The ultimate goal of the Elite SupportSM Network is maximizing vehicle uptime. With Elite Support, you'll get:

- Consistent, high-standard service during every visit across our network
- Rapid diagnosis, responsive turnaround, consistent communication, robust parts availability and superb customer service
- Highly-trained technicians experienced in servicing all components of your vehicle
- Exceptional amenities and a comfortable environment for drivers as we work to get your truck back on the road

EXPRESS ASSESSMENT

Because time is money, all Elite SupportSM Certified locations participate in Express Assessment. Express Assessment means that within 2 hours of service write-up, the dealer will communicate primary diagnosis, check parts availability and provide an estimate of cost and repair time to get you back on the road as soon as possible.





18 SERVICE & SUPPORT WESTERNSTAR.COM

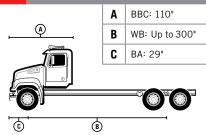


4700SB available in All-Wheel Drive. see All-Wheel Drive Tech Sheet

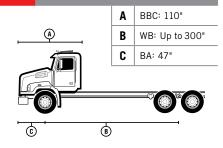
PROVEN PERFORMANCE. AND READY TO PROVE IT AGAIN.

We designed the 4700 to be as hard-working as every driver who climbs in the cab, with options for any size job. And if you don't see what you need, just ask your dealer.

SET FORWARD AXLE

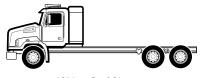


SET BACK AXLE

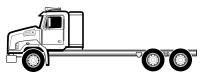


SLEEPER

40" Low Roof and Ultra Low Roof with single bunk



40" Low Roof Sleeper



40" Ultra Low Roof Sleeper

BODY BUILDER FEATURES

Multiple clean back-of-cab configurations

Dedicated floor channel to easily route harnesses

Quick-access, bolt-in, pass-through plate in cab floor

Standardized, connector-based body builder interface in the cab

Standard in-cab batteries with optional frame mounts

3.2MM RBM single-channel frame rail

Third Power Distribution Module

Optional remote throttle interface

Optional remote start and stop

Multiple front and rear PTO options

CAB

Standard galvannealed steel with roped-in windshield

Severe Duty galvannealed steel with roped-in or bonded windshield

AIR INTAKE

Optional pre-cleaners

Optional inside/outside air with snow doors and dash switch control

ENGINE

Cummins L9, 260-380HP, 720-1250lb-ft.

Cummins X12, 350-500HP, 1250-1700lb-ft.

Detroit™ DD13®. 350-505HP. 1250-1850lb-ft.

TRANSMISSION

Detroit™ DT12®

Eaton Fuller 10-, 11-, 13-, 15- and 18-speed

Eaton Fuller Ultrashift PLUS

Allison Automatic 3000, 3500, 4000, 4500, 4700

FRONT AXLE

Detroit™ single 12,000-23,000 lbs

Meritor single 12,000-22,000 lbs

Meritor front drive 16,000-18,000 lbs

REAR AXLE

Detroit™ tandem 40,000-46,000 lbs

Meritor single 21,000-30,000 lbs

Meritor tandem 40,000-52,000 lbs

Detroit™ single 23,000 lbs

FRONT SUSPENSION

Taperleaf 12,000-20,000 lbs

Flatleaf 14,600-23,000 lbs

REAR SUSPENSION

AirLiner® 21,000-46,000 lbs

Hendrickson 40,000-52,000 lbs

Chalmers 40,000-52,000 lbs

TufTrac® 40,000-52,000 lbs

Proprietary spring 23,000-30,000 lbs

BRAKES

WABCO® 4S/4M and 6S/6M Anti-lock Braking System (ABS) with and without traction enhancement

Air Disc Brakes

SAFETY

Bendix AutoVue® lane departure warning system

WABCO® OnGuard™ radar collision avoidance/ mitigation system

Adaptive cruise control

FRAME

Single-channel @ 2.6-3.2MM RBM

Double-channel @ 3.7MM RBM

Front frame extension - splayed 12" and 24"

FUEL TANK

Aluminum 23" and 25" cylindrical 50-100 gallon (189-379 liter)

Steel rectangular 60 and 90 gallon (227 and 340 liter)

DEF TANK

6, 13 and 23 gallon (23, 49 and 87 liter)



For the Western Star dealer nearest you, call 1-866-850-STAR | WESTERNSTAR.COM



WS/MC-B-589. Specifications are subject to change without notice. Western Star Truck Sales, Inc. is registered to ISO 9001:2008 and ISO 14001:2004. Copyright © 2019 Daimler Trucks North America LLC. All rights reserved. Western Star Truck Sales, Inc. is a subsidiary of Daimler Trucks North America LLC, a Daimler company.